

# ANNUAL REPORT

2015-2016



UNDERGRADUATE STAFF MEMBERS
GAINED GRADUATE ASSISTANTSHIPS
IN OTHER CAMPUS REC DEPARTMENTS
AROUND THE COUNTRY

#### STUDENT EMPLOYMENT

TOTAL STUDENT WAGES\$1,331,463
TOTAL HOURS WORKED BY STUDENTS 159,979
NUMBER OF PART-TIME STUDENT EMPLOYEES
STUDENTS IN LEADERSHIP & SUPERVISORY POSITIONS

## **FACILITY OPERATIONS**

MEMBERSHIP & GUEST PASS REVENUE	4,431
STUDENT FEE REVENUE RECEIVED \$1,66	51,134
FACILITY RESERVATIONS REVENUE\$33	56,078

#### **FACILITY ACCESS**

,

1,052,926

TOTAL RAMSEY STUDENT CENTER VISITS

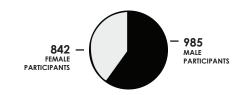
#### OUTDOOR RECREATION

1 QQQ UNIQUE USERS CLIMBED ON
TOTAL CHALLENGE COURSE PARTICIPANTS
TOTAL # OF EQUIPMENT RENTERS 704
TOTAL CLIMBING WALL USAGE 5,248
TOTAL TRIPS & CLINICS 741

## **COMPETITIVE SPORTS**

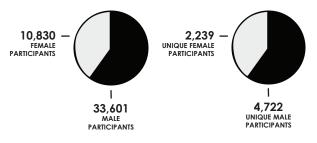
RAMSEY'S CLIMBING WALL

#### **CLUB SPORTS**



**TOTAL CLUB PARTICIPANTS: 1,827** 

#### **INTRAMURAL SPORTS**



TOTAL INTRAMURAL PARTICIPANTS: 44,431

TOTAL UNIQUE INTRAMURAL PARTICIPANTS: 6,961



1,392 INTRAMURAL TEAMS

# **AQUATICS**

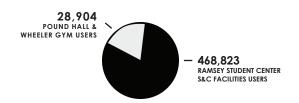
# **FITNESS & WELLNESS**







# STRENGTH & CONDITIONING



28,906 TOTAL POUNDS OF FREE WEIGHTS IN RAMSEY S&C FACILITIES

# RAMSEY PALOOZA

3,178 in total student attendance

89%

OF THOSE SURVEYED
PLANNED TO NOT DRINK
ALCOHOL AFTER THE EVENT

(LATE-NIGHT STUDENT EVENT)